

An innovative spin on proven technology

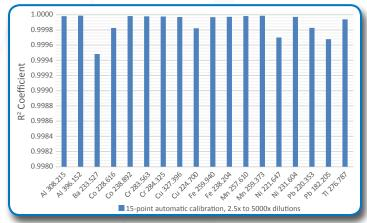
The SDXHPLD system combines the proven ASX-560 autosampler with a novel vortex mixing dilution accessory. The SDX uses a high precision syringe pump for both aliquot and diluent, but goes an additional step to vortex mix the resulting dilution prior to sample introduction to ICP and ICP-MS.

The SDX employs vortex mixing to promote homogenization of a sample to ensure accurate and precise analysis following dilution. The variety of sample matrices submitted for trace element analysis necessitates the need for mixing. This long overdue capability improves data quality by fully homogenizing a dilution mixture rather than performing in-line combination.



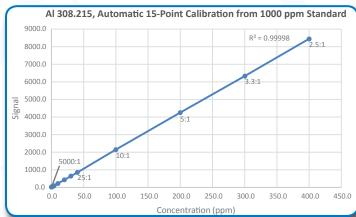


Automated Calibration



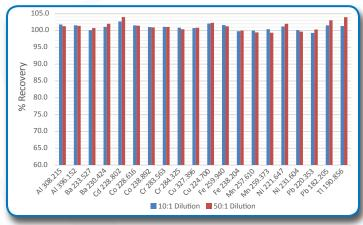
Automated calibrations on ICP using a 1000 ppm multielement standard solution produced R² values greater than 0.999 for elements measured. Curves contained fifteen calibration points with dilutions between 2½:1 and 5000:1.

Linearity



Accuracy was measured on ICP to be better than \pm 5% at a variety of dilution factors.

Accuracy



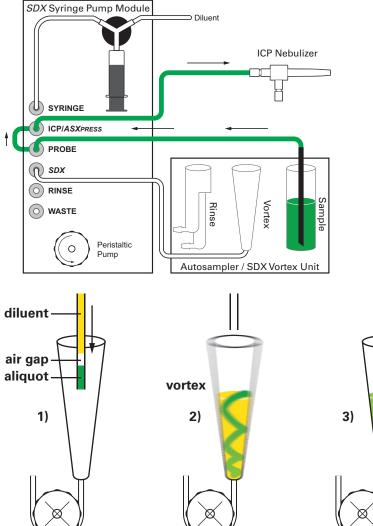
SDXHPLD Technology Description

During normal operation the autosampler probe draws a sample which passes through the SDX module and continues to the ICP.

For a dilution, the same probe is connected to a high resolution syringe pump for aliquot and diluent addition to the vortex mixing vessel.

Following measurement, any remaining sample is drained and the vortex vessel is cleaned.

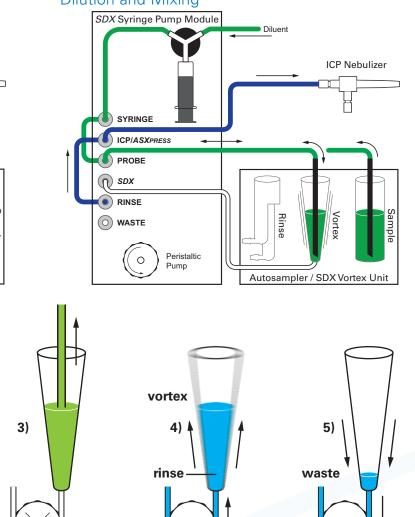
Normal Operation



Dilution and Mixing

- 1. The probe line is primed with diluent
- 2. The probe moves into the sample and takes the prescribed aliquot
- 3. The syringe pulls the prescribed amount of diluent
- 4. The probe pulls up an air gap
- 5. The probe moves to the vortex vessel and dispenses both aliquot and diluent and the mixture is vortex mixed
- 6. The probe switches to normal operation then samples the homogenous solution from the vortex vessel

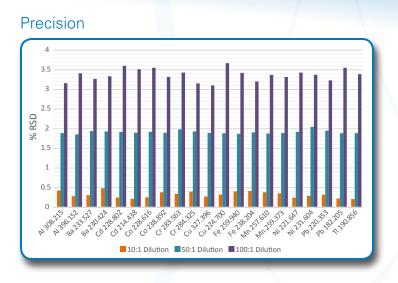
Dilution and Mixing



(1) aliquot and diluent are delivered to the vessel (2) vessel is mixed (3) dilution is sampled (4) fresh rinse is added and mixed (5) waste is pumped away

The SDXHPLD system can be set to rinse the vortex mixing vessel multiple times as desired to reduce carryover. The sample flow path and vortex mixing vessel are comprised completely of inert materials that are free of trace metals and easy to clean.

The SDXHPLD uses an independent rinse source from the ASX-560 Autosampler so that, if needed, a different rinse solution can be used for the autosampler probe versus the SDXHPLD vortex mixing vessel.



Precision was measured by ICP to be better than 5% RSDs at 10:1, 50:1 and 100:1 dilutions, running 7 repetitions.

Carryover was measured by ICP-MS at 10:1 dilutions. An average was taken after 50 cycles of dilution/ blank analyses. Consistently low carryover values were measured for all elements <10,000x, often below the limit of detection.

Element (ICP-MS)	50x Avg. Carryover %	Element (ICP-MS)	50x Avg. Carryover %
⁹ Be (KEDS)	0.005	¹³⁹ La (KEDS)	0.003
²⁴ Mg (KEDS)	<dl< td=""><td>¹⁴⁰Ce (KEDS)</td><td>0.003</td></dl<>	¹⁴⁰ Ce (KEDS)	0.003
²⁷ AI (KEDS)	<dl< td=""><td>¹⁴¹Pr (KEDS)</td><td>0.003</td></dl<>	¹⁴¹ Pr (KEDS)	0.003
³⁹ K (KEDS)	<dl< td=""><td>¹⁴⁶Nd (KEDS)</td><td>0.003</td></dl<>	¹⁴⁶ Nd (KEDS)	0.003
⁴⁴ Ca (KEDS)	0.002	¹⁴⁷ Sm (KEDS)	0.003
⁵¹ V (KEDS)	0.002	¹⁵³ Eu (KEDS)	0.003
⁵² Cr (KEDS)	0.000	¹⁵⁷ Gd (KEDS)	0.003
⁵⁷ Fe (KEDS)	<dl< td=""><td>¹⁶³Dy (KEDS)</td><td>0.003</td></dl<>	¹⁶³ Dy (KEDS)	0.003
⁵⁹ Co (KEDS)	0.004	¹⁶⁵ Ho (KEDS)	0.003
⁶⁰ Ni (KEDS)	0.002	¹⁶⁶ Er (KEDS)	0.003
⁶⁵ Cu (KEDS)	0.003	¹⁶⁹ Tm (KEDS)	0.003
66Zn (KEDS)	<dl< td=""><td>¹⁷²Yb (KEDS)</td><td>0.003</td></dl<>	¹⁷² Yb (KEDS)	0.003
⁷¹ Ga (KEDS)	0.003	¹⁷⁵ Lu (KEDS)	0.004
⁷⁴ Ge (KEDS)	<dl< td=""><td>²⁰⁵TI (KEDS)</td><td>0.005</td></dl<>	²⁰⁵ TI (KEDS)	0.005
⁸² Se (KEDS)	0.001	²⁰⁶ Pb (KEDS)	0.002
⁸⁵ Rb (KEDS)	0.006	²⁰⁷ Pb (KEDS)	0.002
¹³³ Cs (KEDS)	0.005	²³⁸ U (KEDS)	0.003
¹³⁷ Ba (KEDS)	0.004		

Carryover

SDX High Performance Liquid Dilution System



Technical Specifications

ASX-560 Dimensions:

Height: 62 cm (24.4") with sample probe

Width: 58 cm (22.5")

Depth: 55 cm (21.6")

Weight: 13.6 kg (29.9 lbs) with vortex module

SDX Module Dimensions:

Height: 25.4 cm (10")

Width: 13.2 cm (5.2")

Depth: 21.6 cm (8.5")

Weight: 4.4 kg (9.7 lbs)

Autosampler Control Utilities Firmware Updater Utility

Communication Interface USB or Serial (RS-232) ports

Power Requirements 100-240 VAC, 47-63 Hz, 3.33A

Expansion Options ENC-560 Integrated Clean Enclosure ASXPRESS® PLUS Rapid Sample Introduction System

- Intelligent Dilution Re-analysis in one step to fall within range
- Diluted sample homogenization through vortex mixing
- Serial dilution capable up to 5000x
- ASXPRESS PLUS compatible
- Modular can be added to an existing ASX-560
- Automated consistency of sample and calibration standard dilution

Intelligent Dilution

The Teledyne CETAC SDXHPLD system redefines "intelligent dilution" with the ability to re-analyze a sample in a single step to fall within a user-specified range.

On recognition that an analyzed sample falls outside of a specified range, the sample is re-diluted at a new dilution factor which has been calculated by the system to target a user-specified concentration. Reanalysis is only performed once rather than through an incremental dilution process.

Additional Features and Benefits

- Save time and reduce labor costs
- Minimal laboratory footprint
- Known, proven and reliable technology
- Syringe pump unit internal leak sensor
- Liquid flow paths and electronics separated within the syringe pump unit
- Promotion of diluted sample homogenization through vortex mixing with high accuracy and precision
- Flexible control of analysis speed, carryover and memory effects
- Attractive price

Teledyne CETAC Technologies, 14306 Industrial Road, Omaha, NE 68144 USA +1 402.733.2829 | +1 800.369.2822 | cetacsales@teledyne.com | www.cetac.com

©2015 TELEDYNE TECHNOLOGIES Specifications are subject to change without notice. Other products and company names mentioned herein may be trademarks and/or registered trademarks.