
# **Atomic Emission Detector**

Sensitive Universal and Selective Element Detection for Routine and Research Analyses



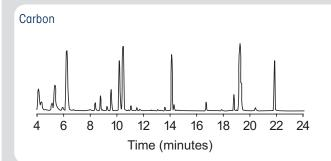
## JAS AED

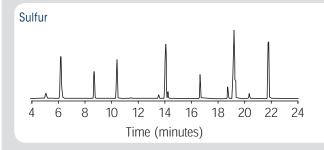
## A unique, versatile Instrument

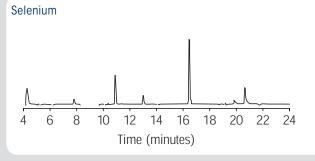
### Sophisticated Multielement Detection moves from the Research to the Routine Laboratory

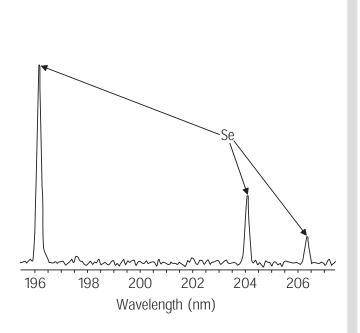
The JAS Atomic Emission Detector (AED) is the only commercially available atomic emission detector for gas chromatography. It lets you detect virtually all elements within any volatized compound (except helium, the carrier gas) at picogram-level sensitivities, with excellent selectivities. The **JAS AED** transports sophisticated research capabilities into a reliable, cost effective instrument that is easy to use and maintain-ideal for both routine QA/QC and research laboratories.

#### **Emission Spectra for Element Confirmation**









An extract of garlic shows low-level sulfur and selenium compounds important in flavor and nutritional analyses. Selenium is confirmed by its three characteristic atomic lines from 196 to 206 nm.

## **Snapshot Capabilities**

If you have any questions about the presence of an element in a chromatographic peak, an emission spectra "snapshot" helps to provide the answer. As the compound elutes from the gas chromatographic separation, the **JAS AED** can save a snapshot of the entire wavelength range where the photodiode array is positioned. You can pull up the snapshot at the apex of the peak and, because most elements have a distinctive pattern, conclusively prove or disprove the presence of that element.

## Benefits of the JAS AED

## **Depth of Capabilities**

#### The JAS AED lets you:

- Selectively detect compounds containing any of over 20 pre-set elements, including organometallic species and compounds labeled with stable isotopes.
- Enhance analytical confidence by confirming the presence of elements in chromatograms using atomic emission spectra.
- Increase productivity by obtaining from one to several element chromatograms with a single injection.
- Automatically profile a sample by sequencing detection of any number of elements in the sample.

- Sequence any number of samples.
- Screen a sample for specific elements prior to mass spectral analysis to quickly locate peaks of interest, speeding analysis of target or unknown compounds.
- Perform quantitative analysis using nearly constant response factors. You can calibrate with any readily available compound containing the element.
- Analyze higher-boiling compounds with operation up to 450°C.
- · Conduct trace-level analyses.

#### The JAS AED is:

- Matrix independent,
- Factor FIVE more sensitive than GC-FID for Carbon,
- · Factor FIVE more sensitive, with higher linearity than GC-FPD for Sulfur,
- Typically more sensitive than GC-MS in SCAN mode,
- Typically more selective than GC-NPD and GC-ECD in complex sample matrices,
- Much more versatile than GC-SCD.

#### Versatility

A single **JAS AED** can be used instead of several element-specific systems for routine analyses.

As a universal element detector, the **JAS AED** is unmatched as a screening tool for target and unknown compound analyses.

#### **Ease of Maintenance**

Instrument components are modularized for convenient maintenance or repair.

#### Reliability

The **JAS AED** is designed for reliability by minimizing total parts. Simplified parts replacement provides minimal instrument downtime during routine maintenance.

### **Convenient Size**

The **JAS AED** volume is smaller than a GC and easily fits on an analytical bench.

#### **Ease of Use**

A Microsoft® Windows™ operating environment makes the JAS AED easy to learn and use. Setup of system parameters and data analysis-similar to the Agilent GC ChemStation is Automated. Quickly change methods using the Agilent 7890/6890 GC to set pressures electronically without bubble meters. An optional system configuration can even allow JAS AED reagent gas pressures to be set electronically when plumbed through the Agilent 7890/6890 GC to optimize element analyses.

## JAS GC-AED System

**Petroleum Applications** 

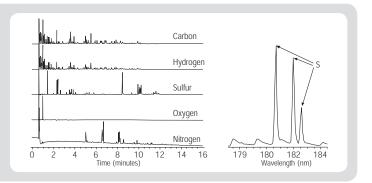
### **Optimizing Process Operations while meeting targed Impurity Levels**

The GC-AED system is much faster than physical distillation of feedstocks to determine the temperature distributions of targeted elements. The system provides this information for a wide range of elements, including sulfur, nitrogen and metals as well as underlying hydrocarbon content - the only GC detector system with this capability.

A single GC-AED system can replace multiple dedicated GC systems that use element-specific detectors for analyzing various refinery process streams.

#### **Finished Gasoline**

The **JAS AED** can monitor a variety of intermediate processes and finished products. In this sample of finished gasoline, sulfur, nitrogen and oxygenates are easily measured. Here, an emission spectra showing sulfur's three characteristic atomic lines from 181 to 183 nm confirms the presence of a sulfur peak as not just a hydrocarbon interference.



Please click on the below figure to run the product animation.

To enlarge, please zoom the PDF. (requires minimum Acrobat Reader 9)

## The Highest Sensitivities and Selectivities for Element Detection

The **JAS AED** uses atomic emission spectroscopy to detect elements in compounds eluting from a gas chromatograph. A helium plasma fragments all compounds, with the excited atoms producing characteristic emission lines of light. A lens focuses the light onto the entrance slit of the spectrometer. A rotating grating varies the elemental light spectrum covered by the fixed-position photodiode array (PDA). The PDA can measure from one to several elements simultaneously. The **JAS AED** can detect any number of elements per sample by automatically changing the light spectrum wavelength range focused on the PDA and subsequently making a second (or third or more) injection of the sample.

The **JAS AED** software displays real-time, background-corrected chromatograms. This technology, using a GC, offers the highest sensitivities and selectivities for element detection.



www.jas.de • joint analytical systems • www.jas.de

#### **Crude Oils and FCC**

This is the instrument of choice for analyzing crude oils and fluidized-bed catalytic cracker (FCC) feedstocks. The **JAS AED** ability to characterize feedstocks lets you optimize processing conditions to avoid problems with impurities such as metals and sulfur. This enables you to avoid unscheduled shutdowns and to predict the appropriate time for maintenance and catalyst changeovers. The result is substantial operating cost savings.

## JAS GC-AED System

#### Menu of Detectable Elements

Common	Elements	
--------	----------	--

- Carbon
- Hydrogen
- Nitrogen
- Oxygen

### **Halogens**

- Bromine
- Chlorine
- Fluorine
- Iodine

#### Other Heteroatoms

- Boron
- Germanium
- Phosphorus
- Silicon
- Sulfur

#### Stable Isotopes

- Carbon-13
- Nitrogen-15
- Deuterium

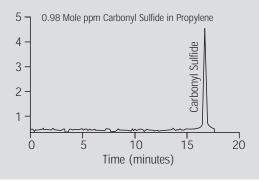
#### Metals

- Arsenic
- Iron
- Lead
- Manganese
- Mercury
- Nickel
- Selenium
- Tin
- Vanadium

A pre-set menu of elements simplifys the detection process.

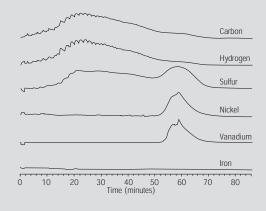
## Impurities in Propylene

In the challenging analysis of trace-level impurities in polymergrade propylene, the **JAS AED** provides a convenient means for measuring AsH-PH-COS-CO-CO, for example, with low ppb minimum detectable levels. These chromatograms, courtesy of the Lyondell Petrochemical Company, show analyses at 1 mole ppm concentrations.



## Fluidized-bed Catalytic Cracking Feedstock

The **JAS AED** is an effective tool for characterizing the temperature distribution of impurities that can interfere with fluidized-bed catalytic cracking (FCC) units. The **JAS AED** can show the temperature where metals begin to elute, confirming their presence even at low ppm quantities.



#### The JAS AED is also used for:

- Monitoring intermediate refinery processes such as hydrotreating to remove sulfur- and nitrogen containing compounds.
- Monitoring levels of expensive product additives in fuels and lubricating oils.
- Online monitoring of impurities in semiconductor production.

## **Environmental Applications**

**Complementing GC-MS Analyses** 

#### **Screening for Pesticides**

With the **JAS AED**, you can screen for target or unexpected compounds, even in complicated environmental samples. This instrument is particularly good for trace-level analysis, where sample cleanup is difficult. You can, for example, identify and quantify pesticides in soil, water and agricultural samples at sub ppb concentrations.

An GC-AED system with Agilent's retention time locking (RTL) software and Agilent's pesticide library-which the contains locked retention times of more than 560 pesticides found worldwide lets you narrow the identity possible of pesticides in your sample from hundreds to one or two in less than 14 minutes.

The JAS AED also lets you characterize unknown compounds in hazardous waste samples. Or screen for organo-metallic species containing tin, mercury, lead, selenium and arsenic. And with the JAS AED high sensitivity for carbon, you can easily detect trace-level chemical pollutants in air. Another environmental application lets you monitor for chemical weapon analytes. This includes agents, precursors and breakdown products.

You can monitor simultaneously for carbon, phosphorous, sulfur and arsenic. Spectral fingerprinting and carbon/ heteroatom ratios help to confirm compound identification. You can accomplish quantitative analysis with any readily available standard that contains the targeted element. This avoids the need to purchase standards of the exact compound, which can be expensive or difficult to obtain.

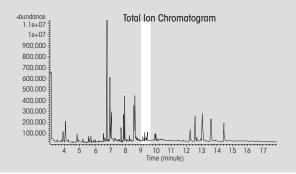
## GC Analysis: Using the JAS AED with GC-MS

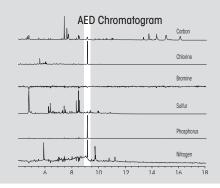
As your analytical requirements increase, you may want to obtain information beyond the data that a GC-MS provides. The **JAS AED** can supply this complementary information, broadening your range of capabilities. You can do the following:

- Pre-screen compounds by element, rapidly locating peaks of interest - particularly in complex matrices.
- Screen candidates for the correct composition of elements after a library search has identified possible matches.
- Progress toward identification of a particular compound if a library search does not reveal good candidates.

### **Pesticides in Food Products**

These chromatograms show how the **JAS AED** can pre-screen for compounds, reducing GC-MS analysis time and improving the effectiveness of identifications. In this case, the AED chromatograms show the presence of a pesticide of interest (chlorpyrifos) at a retention time of 9.2 minutes. With this information, you can use the AED carbon channel to help align retention times with a GC-MS total ion chromatogram (TIC). At the TIC's retention time of 8.6 minutes, the chlorpyrifos peak is obscured by other peaks. Without the **JAS AED** pinpointing the suspected pesticide, identification by GC-MS alone would have been difficult-or may not have occurred at all.





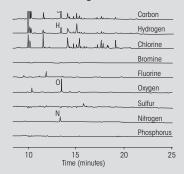
## **Further Applications**

#### A Powerful R&D Tool

The **JAS AED** appropriate when screening for stable isotopes such as Carbon-13, Nitrogen-15 and deuterium for metabolite and chemical reaction studies in pharmaceutical, chemical and food and flavor industries. The ability to detect a variety of heteroatoms, including sulfur, phosphorous and silicon, and the ability to distinguish among the halogens fluorine, chlorine, bromine and iodine make the **JAS AED** a versatile tool for a broad range of general R&D analyses.

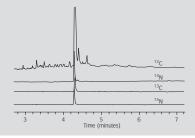
#### **Chemical Dump Site Soil Extract**

Screening for unknown compounds, the **JAS AED** detected nine elements in a soil sample from a chemical dump site. It took just five runs to produce chromatograms for each element.



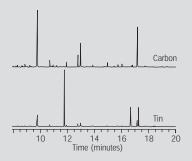
## **Urine Spiked with Caffeine**

The **JAS AED** lets you expand your metabolism study capabilities by labeling compounds with one or more stable isotopes. Here, caffeine is spiked with two different labels. The chromatograms show both natural and stable isotopes.



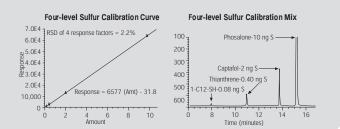
#### **Organotin in Marine Sediment**

With the **JAS AED**, you can distinguish individual organotin species, shown here in a sample of marine sediment. This chromatogram is courtesy of the National Institute of Standards and Technology (NIST).



#### **Four-level Sulfur Calibration**

This four-level sulfur-specific calibration curve was generated from a single injection of a standard containing known amounts of sulfur in four different compounds. Using this calibration curve, you can determine the amount of sulfur in any other compound.



## **Quantifying Elements**

Because the response factors of most elements (except hydrogen) are virtually the same for all compounds, the **JAS AED** can often quantify a compound to within 10 percent or better by calibrating with any compound that contains one or more of the same elements. This capability is useful if a pure standard of the compound is expensive or difficult to obtain. The **JAS AED** can also use target analytes as standards when the highest calibration accuracy is required.



## JAS Products for GC

PetrochemicalPharmaceutical

ChemicalEnvironmentalFood and Flavor

Forensic

Atomic Emission Detector

Mechanical Engineering

About joint analytical systems

JAS serves key industries such as

Since 1995 JAS is a major partner and Value Added Reseller of Agilent Technologies. We are an innovative-driven organization that offers customized solutions for GC, GCxGC, µGC, GC-AED, GC-MS, GC-QQQ, LC, LC-MS, LC-QQQ and Q-TOF LC-MS applications.

- CryoTrap
- Customized Valving System
- EzPrep Preparative Fraction Collector
- Olfactometer
- Scotti-RFID Systems
- UNIS Inlets

## joint analytical systems GmbH

Carl-Zeiss-Str. 49 47445 Moers Germany Phone: +49 2841 9871 100
Fax: +49 2841 9871 222
e-Mail: info@jas.de
Internet: www.jas.de

Copyright © 2009 joint analytical systems GmbH All rights reserved

