Key Benefits

Instantaneous quantitation of C_1 to C_{14} hydrocarbons, aromatic hydrocarbons, and other VOCs

Differentiation of linear and branched alkanes, cyclics, and aromatics

Fast time resolution (<15 s) for unparalleled depth resolution

No cold trap or sample preparation necessary

Robust field-deployable solution

Live data streaming

Remote and automatic operation



Rapid, Well-Side Mud Logging of Hydrocarbons, Using the Syft Mudlogger Solution

The sensitivity, selectivity, and high-speed analysis provided by Syft Technologies' Mudlogger SIFT-MS solution provides fast, reliable, and economic analysis of drilling mud at the well site.

High-penetration-rate drilling technologies present a challenge to current mud-gas analysis techniques: they are either too slow (gas chromatography (GC)), or do not quantify a complete range of compounds (photometric and electrochemical techniques). Selected ion flow tube mass spectrometry (SIFT-MS) overcomes these limitations, identifying and quantifying volatile organic compounds (VOCs) directly from mud-tank headspace gas in real time to the mid-part-perbillion (ppb) concentration range. Hence SIFT-MS makes real-time hydrocarbon analysis viable in high penetration rate drilling operations.

In this application note, $C_1 - C_{11}$ data are presented that were acquired in a field test of the Syft Technologies Mudlogger solution. Total gas concentration versus depth is shown in Figure 1, with GC data from the dried sample stream shown for comparison. The concentration of linear, branched and cyclic hydrocarbons are shown in Figures 2 to 5. Figure 6 shows detection of several aromatic compounds. Note that all analytes at each data point shown in Figures 1 to 6 have been acquired simultaneously with a 12-second cycle time. As the rate of penetration is always less than 300 feet per hour, more than 1 data point will be averaged at each foot of depth.

The results presented here demonstrate that the Syft Mudlogger solution can quantify the volatile organics present in drilling mud, including the heavier hydrocarbon fractions. Connected to an appropriate sampling manifold, the high time resolution allows gas in / gas out measurements of the drilling mud, providing easy identification of hydrocarbon recirculation. Moreover, SIFT-MS minimizes both sample pretreatment and calibration requirements. The Syft Mudlogger provides the ultimate solution for rapid, broad-spectrum hydrocarbon analysis at the well-side.

SIFT-MS Analysis

Instrument	Syft Mudlogger
Carrier gas	Nitrogen
Sample flow	25 sccm
Data output	WITS, XML, CSV
Analysis type	Selected Ion Mode (SIM)
Reagent ions	H ₃ 0 ⁺ , N0 ⁺ , 0 ₂ ⁺
Compounds	C ₁ to C ₁₄ linear, branched and cyclic hydrocarbons; aromatic hydrocarbons
Analysis time	<15 seconds
Typical LOQ	250 ppbv; methane 5 ppmv

Experimental Method

Sample	Mud Gas
Accessories	In-line dilution apparatus (part of the Mudlogger solution) ¹
	Nitrogen generator (high- purity model)
1. Mud gas is d	iluted in line with nitrogen.

1. Mud gas is diluted in line with nitrogen which also serves to dry the gas.

Further Reading

Syft Brochure Petrochemical Industry Solutions

Syft Datasheet Syft Mudlogger

Syft Whitepaper GeoVOC: Rapid detection of light hydrocarbons from oil and natural gas fields

B.J. Prince, D.B. Milligan, M.J. McEwan (2010), *Application of [SIFT-MS] to real-time atmospheric monitoring* Rapid Commun. Mass Spectrom. 24, 1763.

G.J. Francis, P.F. Wilson, D.B. Milligan, V.S. Langford, M.J. McEwan (2007). *GeoVOC: A SIFT-MS method for the analysis of small linear hydrocarbons of relevance to oil exploration*, International Journal of Mass Spectrometry, 268, 38-46. Figure 1: Total gas concentration vs drill depth

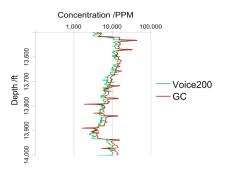


Figure 3: Linear $C_6 - C_{11}$ hydrocarbon concentration vs depth

Concentration /PPM 100 1.000 10 13,600 n-Hexane n-Heptane 13,700 n-Octane Depth /ft n-Nonane 13,800 1 n-Decane n-Undecane 13,900 14,000

Figure 2: C_1 - C_5 hydrocarbon concentration vs depth

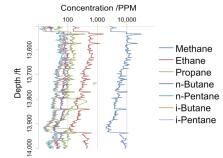


Figure 4: Branched $C_6 - C_{11}$ hydrocarbon concentration vs depth

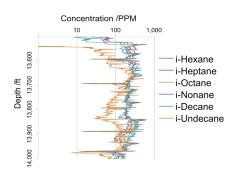


Figure 5: Cyclic hydrocarbon concentration vs depth

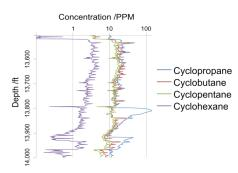
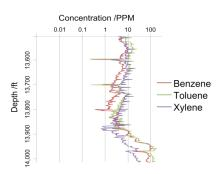


Figure 6: Aromatics concentration vs depth



Copyright © 2014 Syft Technologies Ltd APN-018-01.0

Syft Technologies Limited

3 Craft Place Middleton PO Box 28149 Christchurch New Zealand
 Phone
 +64 3 338 6701

 Fax
 +64 3 338 6704

 Email
 sales@syft.com

 Website
 www.syft.com

